

xVA Best Practice – Where are we now?

Jon Gregory, WBS xVA Conference, London, 23<sup>rd</sup> March 2017

## The Role and Development of xVA

CVA and Wrong-Way Risk

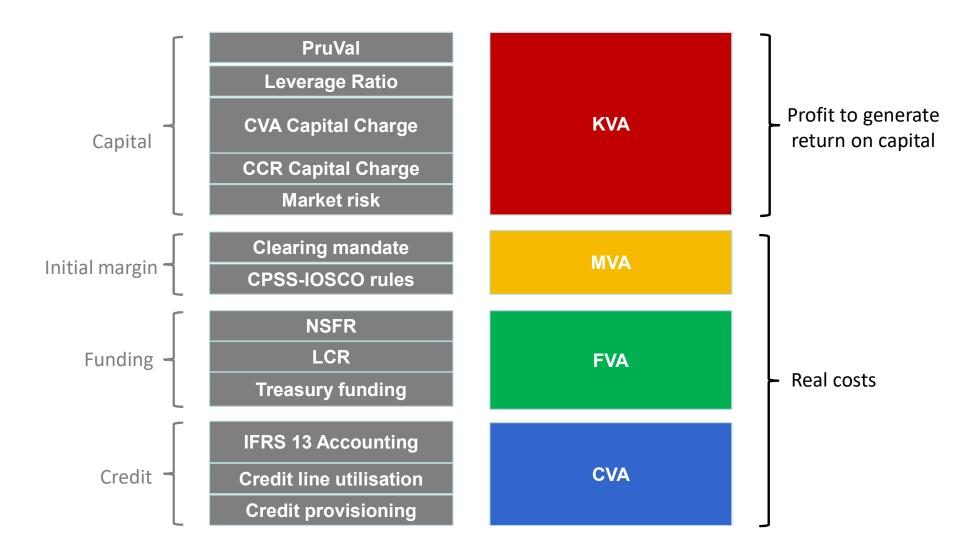
FVA and MVA framework

KVA approach

## The Birth of xVA

- Derivatives pricing was previously seen as pricing cashflows
- Now it is seen as being also related to
  - Credit risk
  - Funding
  - Collateral
  - Capital
  - Initial margin
- These aspects are not mutually exclusive and often require portfolio level calculations
  - The has led to the birth of the "xVA desk" or "central resource desk"
  - This desk typically deals with most of the complexity in derivatives pricing

## The xVA Hierarchy



#### **Role of xVA – General Comments**

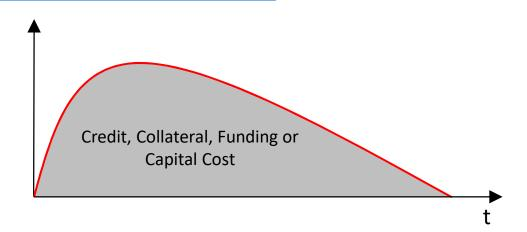
$$V_{actual} = V_{ideal} + xVA$$

#### Pricing

- It is more expensive to originate credit risk in derivatives than outright lending trades
- Do we price based on what will actually happen or to create the right incentive?
- Some regulation is very difficult to price (e.g. NSFR, leverage ratio)
- Huge computational burden
- Regulation currently encourages the above separation but this will change (e.g. FRTB)

#### **The xVA Calculation – General Comments**

$$xVA = \int_{0}^{\infty} C(t)e^{-\int_{0}^{t} \beta(u)du} E_{t}[X(t)]dt$$



- xVA computation involves
  - Determination of curves, C(t)
  - Calculation of underlying profile, X(t)
- The first is more qualitative, the second is very quantitative (option pricing)
  - Numerical aspects are a big challenge (GPU, AAD)
- In some special case we are only really pricing forward contracts
  - xVA can be implemented by the correct choice of discount factor
- Recursive aspects, non-linear behaviour and overlaps are all important
  - Close-out assumptions, discounting assumptions,  $\beta(u)$
  - Eg: DVA/FBA, can capital be used for funding, how much capital relief do xVA hedges provide?

The Role and Development of xVA

CVA and Wrong-Way Risk

FVA and MVA framework

KVA approach

#### CVA Models – How good are they?

# CVA desks suffer Brexit double whammy

Cross-gamma losses estimated at more than \$25m for each dealer

#### **FRTB-CVA Text**

measured ES via a conservative multiplier. The proposed default level of the multiplier is [1.5]. The value of the multiplier can be increased from its default value by a bank's supervisory authority if a bank fails to capture the dependence between counterparty credit quality and exposure in its CVA calculations, or if it determines that a bank's CVA model risk is higher than its peer's.

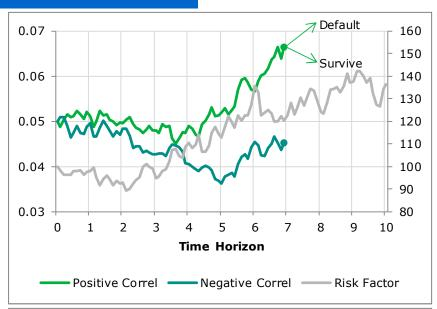
## **Example: Wrong-Way Risk FX Modelling**

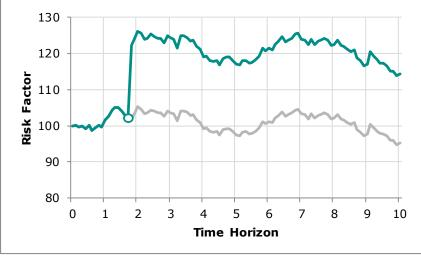
#### Model 1

- Soft WWR model correlating credit
   spread (~hazard rate) with FX process
- Correlation estimated historically

#### Model 2

- Hard WWR model where FX rate
   jumps when the counterparty defaults
- Correlation calibrated from CDS market





Source: IHS Markit

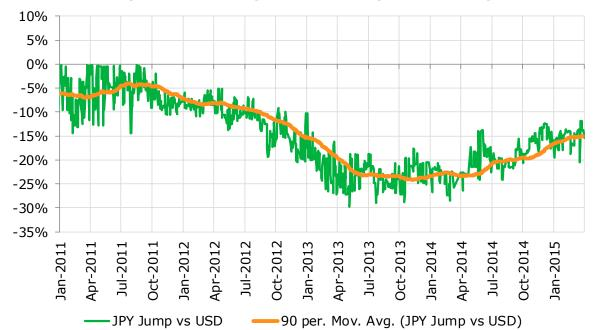
## **Implied FX Jump Calibration**

- Hard wrong-way risk model calibration
  - Implied jump can be calibrated from CDS in local current and USD
  - Levy and Levin (1999), Ehlers and Schönbucher (2006), Jaeckel (2012)

Source: IHS Markit

Similar jump size can be calibrated from the FX market

#### Toyota Par CDS Spread 5Y - Implied FX Jump



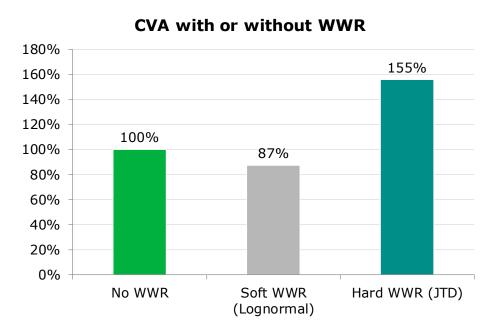
Implied Jump

$$\approx \frac{CDS JPY}{CDS USD} - 1$$

## **Comparison of Wrong-Way Risk Models**

#### Comparison for a directional portfolio

- Soft WWR model gives lower CVA since historical correlation implies a weakening of
   JPY will be beneficial for the corporate
- Hard WWR model gives much higher CVA since default of corporate implies devaluation of JPY
- Soft WWR model <u>cannot</u> reproduce market prices



Source: IHS Markit

The Role and Development of xVA

CVA and Wrong-Way Risk

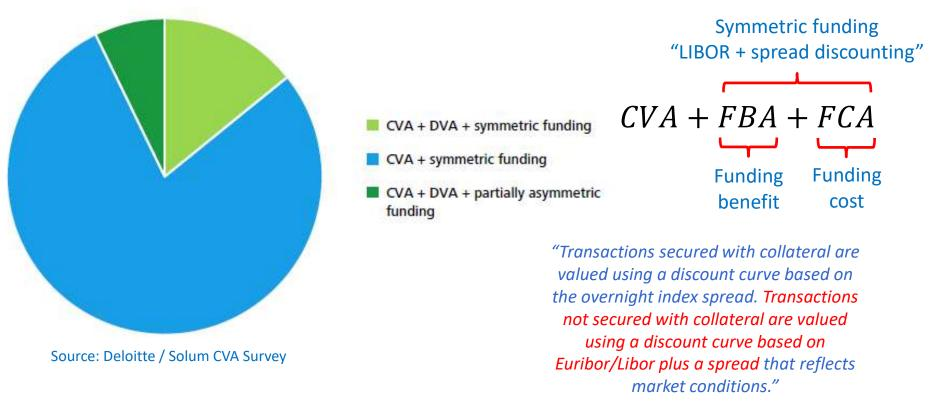
FVA and MVA framework

KVA approach

## Framework for CVA, DVA and FVA

## "The adjustment this quarter is largely related to uncollateralized derivatives receivables, as

- Collateralized derivatives already reflect the cost or benefit of collateral posted in valuations
- Existing DVA for liabilities already reflects credit spreads, which are a significant component of funding spreads that drive FVA"



#### **FVA Shouldn't Exist?**

- Hull and White (2012) FVA should not be included in pricing and valuation
  - It is simply a wealth transfer from shareholders to bondholders (FVA = DVA2)
  - Internal treasury should lend to trading desks at the risk-free rate

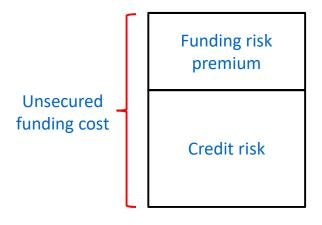
$$V = RFV - CVA + DVA + DVA2 - FVA$$

- Andersen, Duffie and Song (2016) support part of this view
  - For valuation (accounting) CVA + DVA should be used
  - But for pricing, they do advocate CVA + FVA (maximize shareholder value)
- This views on accounting FVA seem to take the view that:
  - For accounting purposes, fair value represents the value of the bank and is an expectation over all scenarios (even those where the bank defaults)
  - This is not seemingly inconsistent with exit price (which is someone else's entry price) unless
     we view exit price as idealistic (e.g. with a counterparty with no funding costs)

## **Overlap between CVA and FVA**

#### Overlap between CVA and FVA?

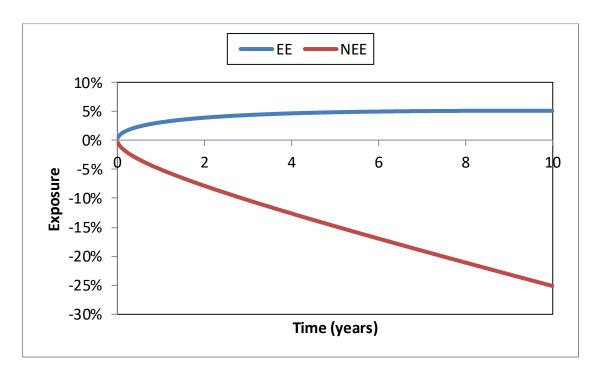
- Hull and White (2014) "FVA is justifiable only for the part of a company's credit spread that does not reflect default risk"
- "The bank's [funding] spread is based on a percentage of their internal cost of funds, which roughly lines up with where it sees market pricing"
- "Kok [ING Bank] also argues there is a double-count between CVA and FVA, because poor-quality derivatives counterparties could drive up a bank's funding costs"



In general, FVA reflects a market funding risk premium inherent in the uncollateralized portion of derivative portfolios, and in collateralized derivatives where the terms of the agreement do not permit the reuse of the collateral received.

## **CVA and FVA Example**

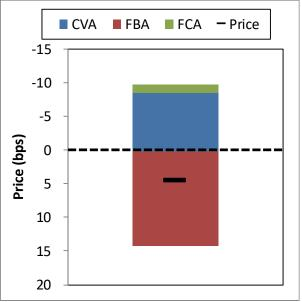
Cross-currency swap with large IR differential



•	Do	we	pay	through	h mid?
---	----	----	-----	---------	--------

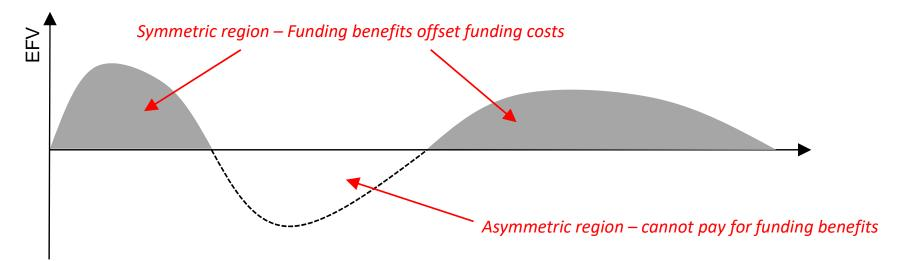
Ideally need to look at bigger picture (and NSFR etc)

	xVA (bps)
CVA	(8.5)
FCA	(1.2)
FBA	15.2
Total	5.5



## **FVA Should Be Asymmetric?**

- (Net) funding benefits are not symmetric with (net) funding costs
  - View of internal treasury in bank (lend funds at unsecured rate but borrow at risk-free rate?)
  - Albanese et al. "Excess collateral is an unstable source of funding"
  - NSFR requirements



- Pricing can become a portfolio level problem
- Being very asset heavy on derivatives is helpful

## **Initial Margin and MVA**

#### MVA is an increasing problem

- Central clearing
- Bilateral margin requirements

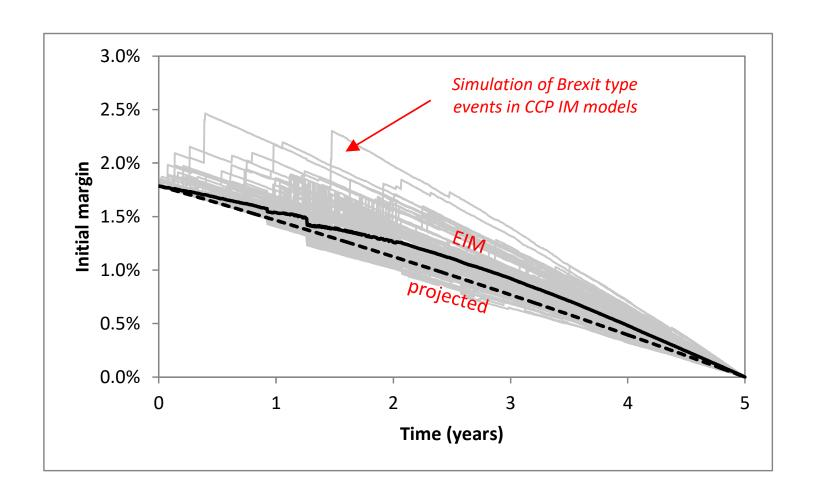
#### What is the cost of funding IM?

- Wealth transfer effects unsecured creditors should charge more (Pirrong 2013, Gregory 2016)
- Bespoke funding strategies (Albanese et al. 2015)

#### Pricing and accounting

- Similar questions arise as for FVA (wealth transfer effects)
- Portfolio effect
- Convexity of IM

## **Convexity of IM**



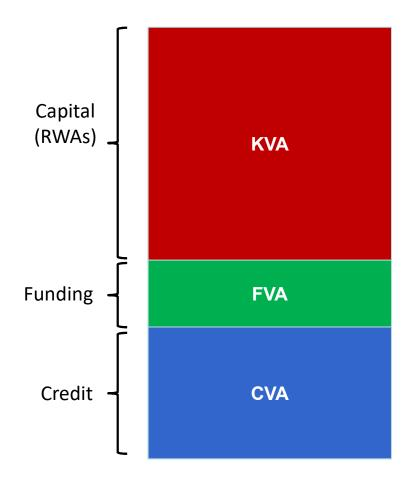
The Role and Development of xVA

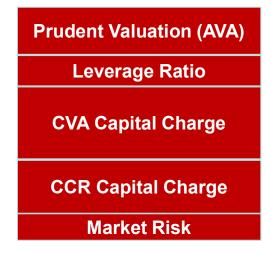
CVA and Wrong-Way Risk

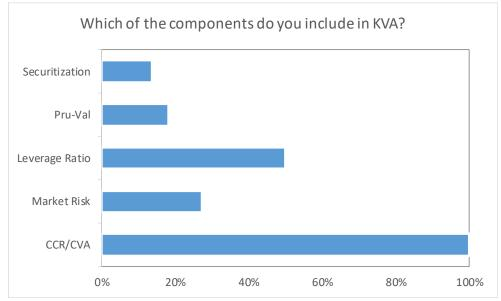
FVA and MVA framework

KVA approach

## Regulatory Capital for Counterparty Risk\*

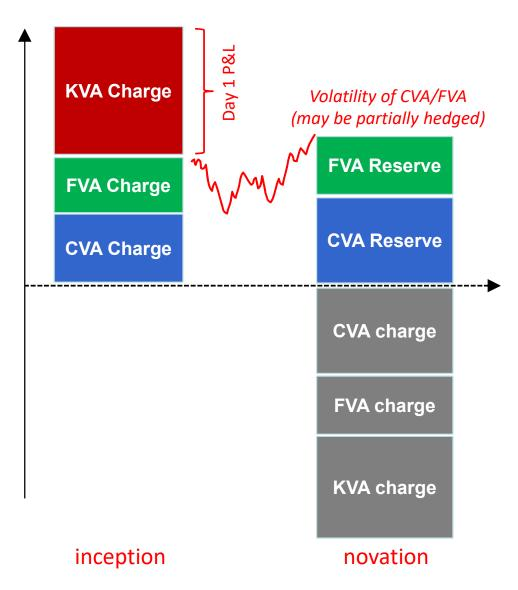




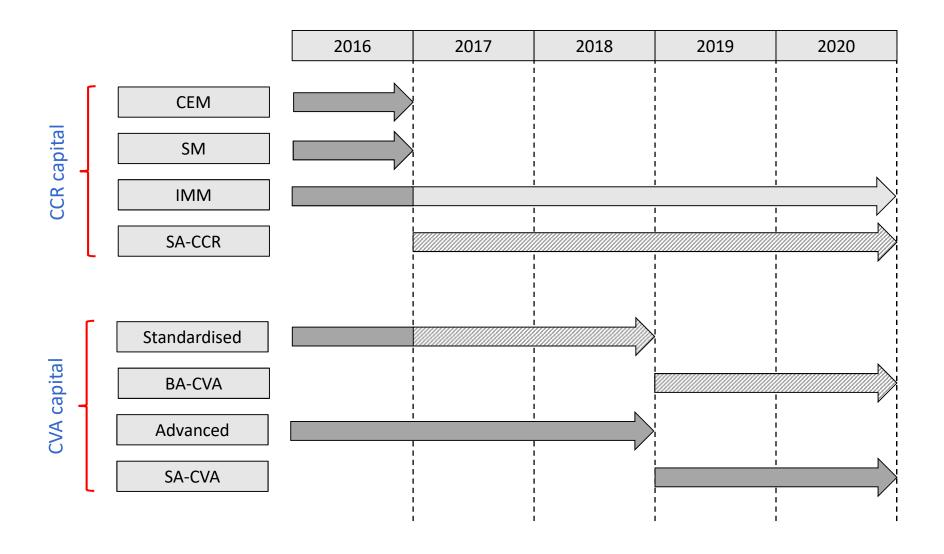


<sup>\*</sup> No clearing or initial margin assumed

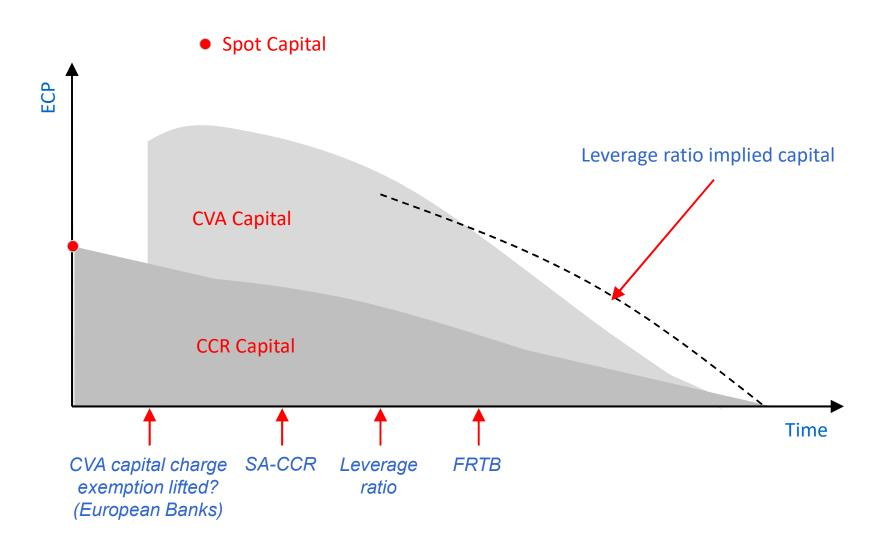
## KVA is still a Day 1 profit



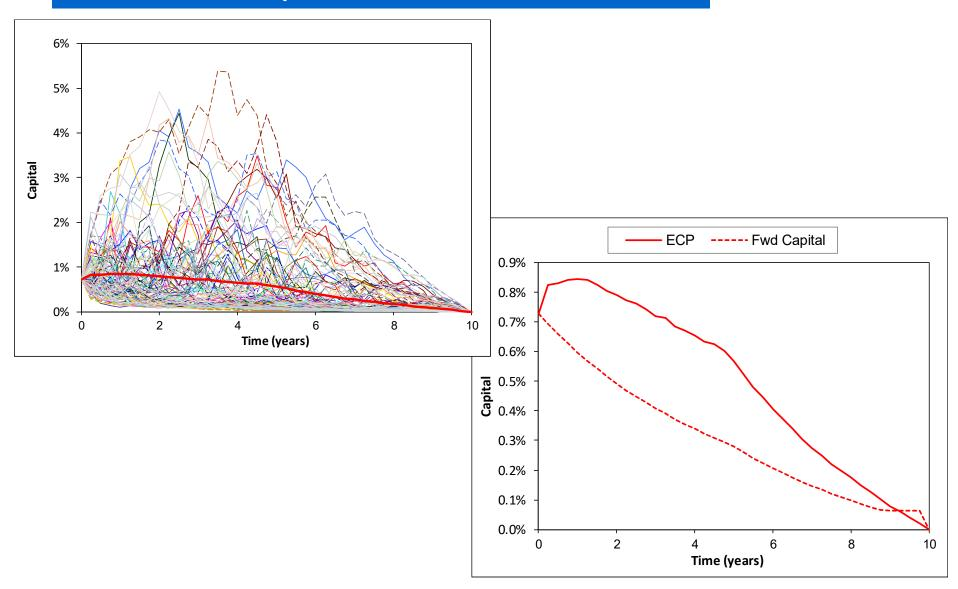
## **Capital Methodologies and Timescales**



## **Assessing the Impact of Future Regulatory Change**



## **ECP and Forward Capital**

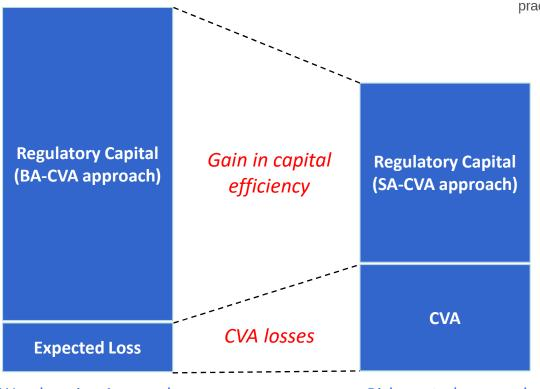


#### **KVA Management**

- We can rationalize the trend towards active CVA management as price optimization in light of regulatory changes
  - But for many banks CVA losses will feel "wrong"

## ANZ's CVA loss flags challenge for regional banks

Many smaller dealers thought to be out of step with market practice and new capital rules



## Three Japanese banks consider new CVA approach

Industry working group formed to discuss introducing accounting adjustment

Need for KVA desk?

Warehousing Approach

Risk-neutral approach

**Copyright Jon Gregory 2017** 

## **Conclusions**

#### Huge progress in xVA over the last few years

- Challenge standard assumptions and approach to modelling, pricing and risk management
- Modelling of complex hybrid payoffs with potential path-dependency
- Understanding of xVA terms from an economic, accounting and regulatory point of view
- Implementation of all details inherent in regulatory formulas
- Technological advances to tackle convexities, portfolio effects etc.
- xVA opens more general debates around treatment of funding and capital costs in banks

#### Plenty of remaining problems

- Pricing can be qualitative and ad-hoc in some cases (e.g. current approach to KVA)
- Improved modelling (e.g. wrong-way risk)
- Reconcile (or not) pricing and accounting considerations
- Discounting assumptions
- How to deal with cliff edge regulation such as NSFR and the LR
- Treatment and management of cost of capital